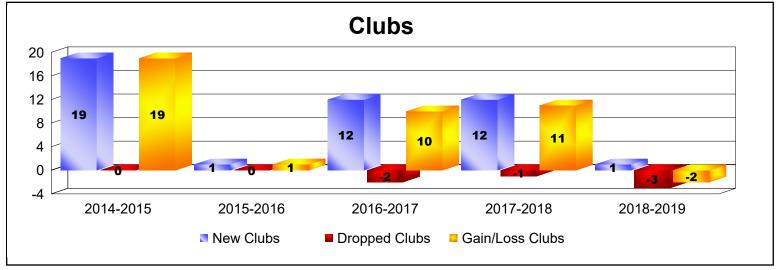
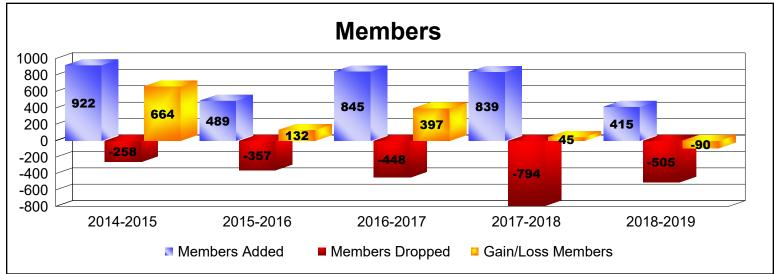
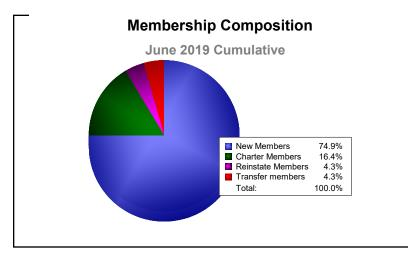
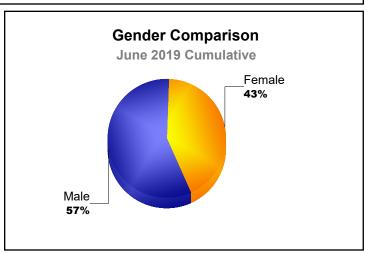
District 390 As of June 2019 Cumulative

Year	New Clubs	Dropped Clubs	Gain/ Loss Clubs	New Members	Charter Members	Reinstate Members	Transfer Members	Total Member Added	Total Members Dropped	Gain/ Loss Members
2014-2015	19	0	19	315	574	0	33	922	-258	664
2015-2016	1	0	1	387	90	4	8	489	-357	132
2016-2017	12	-2	10	411	417	15	2	845	-448	397
2017-2018	12	-1	11	370	422	25	22	839	-794	45
2018-2019	1	-3	-2	311	68	18	18	415	-505	-90
Average	9	-1	8	359	314	12	17	702	-472	230





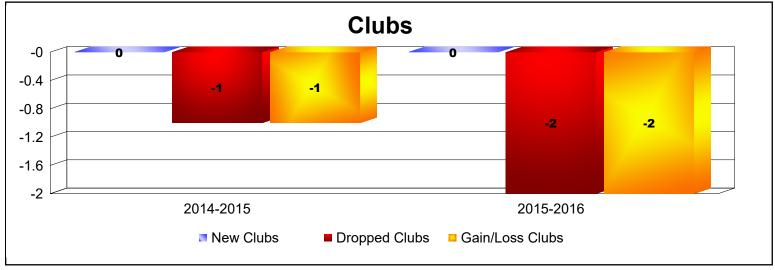


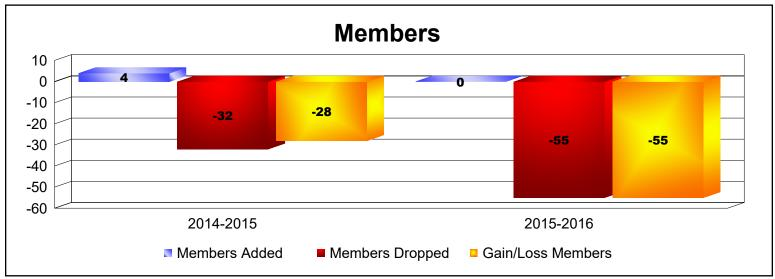


MBR0065 Page 1 of 2 10/23/2019 1:29:20PM

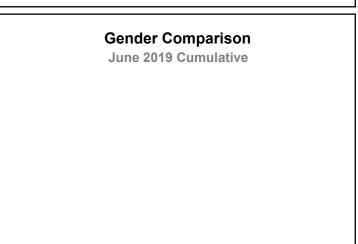
District 390 As of June 2019 Cumulative

Year	New Clubs	Dropped Clubs	Gain/ Loss Clubs	New Members	Charter Members	Reinstate Members	Transfer Members	Total Member Added	Total Members Dropped	Gain/ Loss Members
2014-2015	0	-1	-1	3	0	0	1	4	-32	-28
2015-2016	0	-2	-2	0	0	0	0	0	-55	-55
Average	0	-2	-2	2	0	0	1	2	-44	-42









MBR0065 Page 2 of 2 10/23/2019 1:29:20PM